PHYSICS AND CHEMISTRY OF SOLID STATE

V. 24, No. 2 (2023) pp. 341-347

Section: Technology

DOI: 10.15330/pcss.24.2.341-347

Vasyl Stefanyk Precarpathian National University

ФІЗИКА І ХІМІЯ ТВЕРДОГО ТІЛА Т. 24, № 2 (2023) С. 341-347

Технічні науки

UDK: 669.66.011

ISSN 1729-4428

C.A. Imamalizade

Manufacturing of nitinol-based alloys by using modern technology: A short review

Azerbaijan State Oil and Industry University, Baku, Azerbaijan, cimamelizade@gmail.com

The paper provides a brief review of literature data on the synthesis, processing, structure, mechanical properties, and application of nitinol and alloys based on it, which are promising functional materials found application in a number of high technologies. In addition, machine learning methods were applied to predict the temperatures of phase transformations.

Keywords: shape memory alloys, nitinol, and alloys based on it, machine learning, microstructure, thermomechanical behavior.

Received 16 January 2023; accepted 8 June 2023.

The purpose of the article is to discuss the methods of synthesis and thermomechanical processing, structural features, as well as the use of alloys based on nitinol in modern high technologies.

A very extensive literature review of works in the field of research of materials with a memory effect does not allow us to consider them all in detail. Therefore, the following is only a brief part of all available literature in this area.

Modern scientific progress is unthinkable without the search and creation of new materials with functional properties. Such promising materials include shapememory alloys. This contributed to the extensive popularity of this material for a wide range of applications [1-5].

Shape memory alloys (SMAs) are such kinds of alloys whose technical properties contribute to solve complicated challenges in the modern world. SMAs have 2 main technical properties used in modern industry: shape memory effect and superelasticity. The shape memory effect helps SMAs to recover their initial shape during the thermomechanical cycle. Superelasticity helps SMAs to resist extra-large loads without plastic deformation during only mechanical cycles [1-3].

SMAs are used in a wide variety of applications in modern industries. They are used as dental wires, in joining broken bones using metal plates, and in the construction of sensitive medical devices in bioengineering applications [4]. They are also used as tubes and wires in applications with hot fluids. SMAs are ideal as they can return to their original shape even in a heated environment [1,2].

SMAs are applied also in civil engineering, for instance, in bridge construction. SMAs reduce vibrations, hence damping the natural frequency of different structures. This vibration-damping property has also been used in jet engines and launch vehicles [4]. One potential application for SMAs with high working temperatures is decreasing airplane noise [5]

Fig. 1 shows the application of SMAs in medical and jet engines aerospace engineering.

Nitinol (NiTi) is one the most famous alloy among the SMAs family and consist of a nearly equal amount of nickel and titanium. Despite the fact that the region of homogeneity of this alloy is 50-56 at %Ni, from a technical point of view, alloys from the region of 50-52 at% Ni are the most applicable (Fig. 2) [6].

Therefore, in the literature, there are a number of works devoted to the study of alloys from this range of compositions [6-12]. Usually, to improve the thermomechanical properties, these alloys are alloyed with a third element: hafnium, zirconium, and silicon [13-17]. More complex compositions are also used [18, 19].

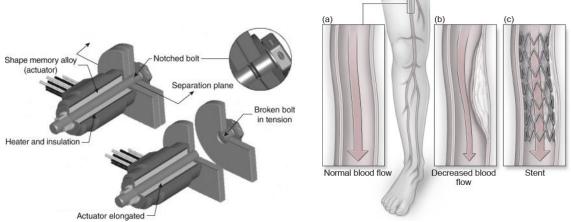


Fig 1. Application of shape memory alloys [4,5].

The rapid development of new technologies imposes the most important and diverse requirements on materials. However, traditional methods for discovering new materials, such as empirical trial and error and density functional theory (DFT), usually require a long research time. Machine learning (ML) can significantly reduce computational costs and reduce research time; i.e. it is one of the most efficient ways to replace DFT calculations and repetitive lab experiments. Machine learning is used to discover new materials, predict material and molecular properties, study quantum chemistry, and design drugs [20-23].

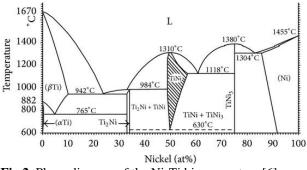


Fig 2. Phase diagram of the Ni-Ti binary system [6].

A number of investigations are devoted to manufacturing and applications of NiTi-based alloys by using ML. In [7, 22-25], the dependences of transition temperatures from features were investigated in NiTiHf and NiTiFeCuPd alloys by using various ML methods. In [22] Gauss Process Regression was used to predict transition temperatures of nitinol-based alloys. Authors of [23] used the artificial neural network to find the best parameters for manufacturing NiTi-based alloys. It was found that cutting parameters, such as feed rate, cutting speed, and depth of cut have a significant influence on the machining process of this alloy. Deep Learning was applied to predict the conventional yield strength, conventional tensile strength, and unit elongation of binary nitinol [24]. It was obtained that, Deep Learning showed higher performance as compared with Random Forest which also was used in this article.

The study [25] presents the optimization of cutting parameters, such as feed rate, cutting speed, and depth of cut, to obtain appropriate and acceptable values for critical outputs, such as cutting forces, tool wear, surface roughness, and dimensional deviation of machined parts. This study showed that the developed empirical model can predict the main results of turning operations with high accuracy. Cutting speed has been shown to play a critical role in controlling output data such as tool wear, surface roughness, and cutting forces (Fig. 3). With a lower cutting speed, relatively higher feed, and depth of cut, material removal rate can be maximized when machining NiTiHf HTSMA.

The optimization of parameters of electrochemical machining was investigated by using a deep neural network, Taguchi regression, and response surface method. The results obtained by the authors were compared among each other and discussed in the work [7].

In the literature, there is a huge number of works devoted to various methods of manufacturing and heat treatment [27-35], the study of the influence of chemical composition on phase formation and transformation [35-41], crystal structure [41-46], thermomechanical properties [45-48], improving and optimization of manufacturing parameters [30, 49-53].

Let's briefly discuss some of these works.

The machinability of Ti-rich Ni_{49.8}Ti_{30.2}Hf₂₀ and Nirich Ni_{50.8}Ti_{29.2}Hf₂₀ high-temperature shape memory alloy (HTSMA) wires were investigated in the 750-825°C temperature range [8]. Tensile testing and differential scanning calorimetry have been used to determine the thermomechanical behavior of hot-rolling allov solutionized and then aged NiTiHf wires. It was obtained that, the ideal temperature of rolling for Ni-rich NiTiHf wires is over H-phase dissolution temperature (about 800° C). The reason for such a temperature is to prevent the wire from getting more brittle because of the H-phase effect and restrict compositional instability at the surface of the wire caused by HfO₂. The properties of oxide layers created during the rolling process and then heat treatments have been compared to solve several problems related to NiTiHf wire processing.

A new combinatorial alloy synthesis method (suspended droplet alloying- SDA) has been proposed for effective alloy discovery [26]. In this method, a laser is used to melt alloyed or elemental wires fed at a controlled rate to get a specific chemistry. The synthesized sample

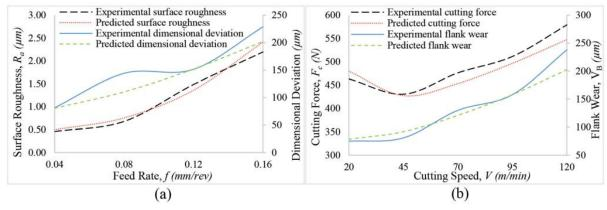


Fig. 3. Experimental and predicted values depending on cutting speed (constant f = 0.12 mm/rev, ap = 0.8 mm) (a) and feed rate (constant V = 70 m/min, ap = 0.8 mm) (b) [25].

was subjected to heat treatment for various periods of time. The microstructural and chemical inhomogeneity was assessed using quantitative electron microscopy and X-ray diffraction. In addition, the phase transition temperatures of the samples were compared to cast and heat-treated (reference) samples (Fig. 4). As a rule, longterm annealed samples showed a limited local deviation from the target chemical composition (± 1 wt.%) while showing an expected phase distribution with the fairly homogeneous microstructure. According to this work, the original sample has a lower temperature of transformations due to chemical inhomogeneity, while the heat-treated samples have a similar transformation temperature to the reference sample.

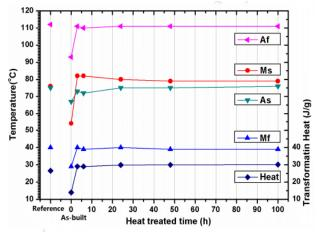


Fig. 4. Influence of the heat treatment time on the transformation temperatures and peak height, in comparison to the reference $Ti_{50.4}Ni_{49.6}$ sample (marked as a reference on the left of the figure) [26].

NiTi-20Hf HTSMA with the composition of 50-51%Ni has been manufactured and tested by using thermal cycling, heat treatments, and hardness testing [49]. For all conditions, transformation temperatures have been measured, and has been observed negative correlation between transformation temperature and Ni content up to 50.5%. However, above 50.5% Ni content, transformation temperature has increased or has been stable depending on the homogenized condition or age. Similar behavior has been observed in hardness test results. Above 50.5% Ni contents, NiTi-20Hf alloys have illustrated higher hardness results in 550°C for 3 h aging conditions

Laser powder bed fusion was extensively investigated in the shape memory alloys field, primarily NiTi alloys to adapt microstructures and create complex geometries [30]. However, according to the authors, the processing of HTSMA still remains unknown. This paper investigated the dependence of the functionality of this alloy on the effect of process parameters (PP). Microstructure and the shape memory properties of additively fabricated hightemperature NiTiHf alloys were characterized over a large range of PP (hatch spacing, scan speed, and laser power,) and correlation with energy density was found. The results will help for optimizing fabrication parameters in future works related to HTSMA.

Authors of [34], for the first time, laser welding has been used to increase the strength of Ni-rich NiTiHf HTSMA. Initial material aged at 500 °C for 3 h, then air cooled. After these heat treatments, defectless joints with conductive weld conditions were obtained. Microstructural properties, facilitated by using synchrotron X-ray diffraction and microscopy, showed that at room temperature, the melting zone consists of a single-phase martensitic structure. However, in base material melting zone consists of martensite and H-phase precipitates. Loading at constant temperatures (30 °C for martensite, 200 °C for austenite) both of phases showed equal strength and nearly perfect superelasticity.

In [41], the microstructure and mechanical properties of rapidly solidified $Ti_{50-x/2}Ni_{50-x/2}Hf_x$ (x = 0, 2, 4, 6, 8, 10, and 12 at.%) and $Ti_{50-v/2}Ni_{50-v/2}Si_v$ (y = 1, 2, 3, 5, 7, and 10 at.%) shape memory alloys (SMAs) were investigated. The sequence of the phase formation and transformations in dependence on the chemical composition is established. Rapidly solidified Ti-Ni-Hf or Ti-Ni-Si SMAs are found to show relatively high yield strength and large ductility for specific Hf or Si concentrations, which is due to the gradual disappearance of the phase transformation from austenite to twinned martensite and the predominance of the phase transformation from twinned martensite to detwinned martensite during deformation as well as to the refinement of dendrites and the precipitation of brittle intermetallic compounds. The authors show a formation of continuous series of solid solutions exists between the

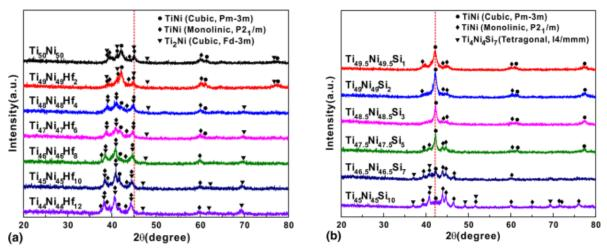


Fig. 5. Powder XRD difractoqrams of the rapidly solidified (a) Ti-Ni-Hf and (b) Ti-Ni-Si samples [41].

HfNi and NiTi phases at the high temperatures (> 1448 K) (Fig. 5).

Scanning electron microscopy, transmission electron, and X-ray diffraction (XRD) were used to investigate how the amount of zirconium (0-20%) affects to morphological features of martensitic transformation and phase composition of ternary Ni-Ti-Zr alloys [44]. In a large range of temperatures, the electrical resistivity of ternary Ni-Ti-Zr alloys was measured and critical temperatures were calculated. In addition, based on XRD data the complete diagram of martensitic transformations B2 \leftrightarrow B19' of ternary Ni-Ti-Zr HTSMA which occurs in a range between 32-50 K has been constructed. It was shown that the increasing amount of Zr in alloys results in increasing martensitic transformation temperature.

Conclusion

In this article, a number of works on nitinol-based alloys, their synthesis, heat treatment, crystal structure, and thermomechanical properties are considered and analyzed. However, the presence of a large number of unexplored problems requires further research in these areas.

Chingiz Abbas Imamalizade – doctoral student, Azerbaijan State Oil and Industry University.

- [1] Shape Memory Alloy Engineering For Aerospace, Structural, and Biomedical Applications. 2^d Edition. Ed.: A.Concilio, V.Antonucci, F.Auricchio, L.Lecce, E. Sacco, 934 (2021).
- [2] A. Wadood, *Brief Overview on Nitinol as Biomaterial*, Advances in Materials Science and Engineering., 4173138 (2016); <u>https://doi.org/10.1155/2016/4173138.</u>
- [3] J.J. Mohd, M. Leary, A. Subic, M.A. Gibson, A review of shape memory alloy research, applications and opportunities, Materials & Design, 56, 1078 (2014); <u>https://doi.org/10.1016/j.matdes.2013.11.084.</u>
- [4] D. Kapoor. Nitinol for Medical Applications: A Brief Introduction to the Properties and Processing of Nickel Titanium Shape Memory Alloys and their Use in Stents, Johnson Matthey Technology Review, 61(1), 66 (2017); http://dx.doi.org/10.1595/205651317X694524.
- [5] T. Ikeda, *The use of shape memory alloys (SMAs) in aerospace engineering*. Shape Memory and Superelastic Alloys, Applications and Technologies. Woodhead Publishing Series in Metals and Surface Engineering, 125, (2011); <u>https://doi.org/10.1533/9780857092625.2.125.</u>
- [6] M.H. Elahinia, M. Hashemi, M. Tabesh, S.B. Bhaduri, *Manufacturing and processing of NiTi implants: A reviews*, Progress in Materials Science. Sci., 57(5), 911 (2012); <u>https://doi.org/10.1016/j.pmatsci.2011.11.001</u>.
- [7] W.J. Song, S.G. Choi, E.-S. Lee, Prediction and Comparison of Electrochemical Machining on Shape Memory Alloy(SMA) using Deep Neural Network(DNN), Journal of Electrochemical Science and Technology, 10(3), 276 (2019); https://doi.org/10.33961/jecst.2019.03174.
- [8] A.W. Young, R.W. Wheeler, N.A. Ley, O. Benafan, M.L.Young, *Microstructural and Thermomechanical Comparison of Ni-Rich and Ni-Lean NiTi-20 at.*% *Hf High Temperature Shape Memory Alloy Wires*, Shape Memory and Superelasticity, 5, 397 (2019); <u>https://doi.org/10.1007/s40830-019-00255-0.</u>
- [9] D.E. Nicholson, O. Benafan, S.A. Padula, B.Clausen, R.Vaidynathan, Loading Path and Control Mode Effects During Thermomechanical Cycling of Polycrystalline Shape Memory NiTi, Shape Memory and Superelasticity, 4, 143 (2018); <u>https://doi.org/10.1007/s40830-017-0136-x.</u>
- [10] O. Benafan, R.D. Noebe, S.A. Padula, D.J. Gaydosh, B.A. Lerch, A.Garg, R. Vaidyanathan, *Temperature-dependent behavior of a polycrystalline NiTi shape memory alloy around the transformation regime*, Scripta Materialia., 68(8), 571 (2013); <u>https://doi.org/10.1016/j.scriptamat.2012.11.042.</u>

- [11] S. Manchiraju, D. Gaydosh, O. Benafan, R. Noebe, R. Vaidyanathan, *Thermal cycling and isothermal deformation response of polycrystalline NiTi: Simulations vs. experiment*, Acta Materialia, 59 (13), 5238 (2011); https://doi.org/10.1016/j.actamat.2011.04.063.
- [12] O. Benafan, A. Garg, R.D. Noebe, H.D. Skorpenske, K. An, N. Schell, *Deformation characteristics of the intermetallic alloy 60NiTi*, Intermetallics, 82, 40 (2017); <u>https://doi.org/10.1016/j.intermet.2016.11.003.</u>
- [13] K. Safaei, M. Nematollahi, P. Bayati, H. Dabbaghi, O. Benafan, M. Elahinia, *Torsional behavior and microstructure characterization of additively manufactured NiTi shape memory alloy tubes*, Engineering Structures, 226, 111383 (2021); <u>https://doi.org/10.1016/j.engstruct.2020.111383.</u>
- [14] M. Nematollahi, G. Toker, S.E. Saghaian, J. Salazar, M. Mahtabi, O. Benafan, Additive manufacturing of Ni-rich nitihf 20: Manufacturability, composition, density, and transformation behavior, Shape Memory and Superelasticity, 5 (1), 113-124 (2019); https://doi.org/10.1007/s40830-019-00214-9.
- [15] M. Elahinia, N.S. Moghaddam, A. Amerinatanzi, S. Saedi, G.P. Toker, Additive manufacturing of NiTiHf high temperature shape memory alloy, Scripta Materialia, 145, 90 (2018); https://doi.org/10.1016/j.scriptamat.2017.10.016.
- [16] G.S. Bigelow, A. Garg, O. Benafan, R.D. Noebe, S.A. Padula II, D.J. Gaydosh, *Development and testing of a Ni_{50.5}Ti_{27.2}Hf_{22. 3} high temperature shape memory alloy*, Materialia, 21, 101297 (2022); https://doi.org/10.1016/j.mtla.2021.101297.
- [17] O. Karakoc, K.C. Atli, O. Benafan, R.D. Noebe, I. Karaman, Actuation fatigue performance of NiTiZr and comparison to NiTiHf high temperature shape memory alloys, Materials Science and Engineering, 829, 142154 (2022); https://doi.org/10.1016/j.msea.2021.142154.
- [18] D.E. Nicholson, S.A. Padula II, R.D. Noebe, O. Benafan, R. Vaidyanathan, *Thermomechanical behavior of NiTiPdPt high temperature shape memory alloy springs*, Smart materials and structures 23(12), 125009 (2014); <u>http://iopscience.iop.org/0964-1726/23/12/125009</u>.
- [19] D. Xue, D. Xue, R.Yuan, Y. Zhou, P.V. Balachandran, X. Ding, J. Sun, T. Lookman, An informatics approach to transformation temperatures of NiTi based shape memory alloys, Acta Materialia, 125, 532 (2017); https://doi.org/10.1016/j.actamat.2016.12.009.
- [20] J. Wei, X. Chu, X. Sun, K. Xu, H. Deng, J. Chen, J., Z. Wei, M. Lei, *Machine learning in materials science*, InfoMat, 1(3), 338 (2019); <u>https://doi.org/10.1002/inf2.12028</u>.
- [21] A. Agrawal, A. Choudhary, Perspective: Materials informatics and big data: Realization of the "fourth paradigm" of science in materials science, APL Mater., 4, 053208 (2016); <u>https://doi.org/10.1063/1.4946894.</u>
- [22] S. Liu, B.B. Kappes, B.A. Ahmadi, *Physics-informed machine learning for composition –process –property design: Shape memory alloy demonstration*, Applied Materials Today, 22, 100898 (2021); <u>https://doi.org/10.1016/j.apmt.2020.100898.</u>
- [23] H. Abedi, K.S. Baghbaderani, A. Alafghani, *Neural Network Modeling of NiTiHf Shape Memory Alloy Transformation Temperatures*, Research Squrae, 1 (2021); <u>https://doi.org/10.21203/rs.3.rs-952869/v1.</u>
- [24] R. A. Aliev, J. Kacprzyk, W. Pedrycz, M. Jamshidi, M. Babanli, & F. M. Sadikoglu (Eds.). 14th International Conference on Theory and Application of Fuzzy Systems and Soft Computing – ICAFS-2020. Advances in Intelligent Systems and Computing. (Budva, Montenegro, 2021), p.467–471. https://doi.org/10.1007/978-3-030-64058-3_58.
- [25] A.O. Kabil, Y. Kaynak, H. Saruhan, O. Benafan, Multi-objective Optimization of Cutting Parameters for Machining Process of Ni-Rich NiTiHf High-Temperature Shape Memory Alloy Using Genetic Algorithm, Shape Memory and Superelasticity, 7, 270 (2021); https://doi.org/10.1007/s40830-021-00328-z.
- [26] S. Li, N.J.E. Adkins, S. McCain, M.M. Attallah, Suspended droplet alloying: A new method for combinatorial alloy synthesis; Nitinolbased alloys as an example, Journal of Alloys and Compounds., 768, 392 (2018); <u>https://doi.org/10.1016/j.jallcom.2018.07.260.</u>
- [27] O. Benafan, G.S. Bigelow, A. Garg, R.D. Noebe, D.J. Gaydosh, R.B. Rogers, *Processing and Scalability of NiTiHf High-Temperature Shape Memory Alloys*, Shape Memory and Superelasticity, 7(1), 109 (2021); <u>https://doi.org/10.1007/s40830-020-00306-x.</u>
- [28] G.P. Toker, M. Nematollahi, S.E. Saghaian, K.S. Baghbaderani, O. Benafan, Shape memory behavior of NiTiHf alloys fabricated by selective laser melting, Scripta Materialia, 178, 361 (2020); https://doi.org/10.1016/j.scriptamat.2019.11.056.
- [29] O. Benafan, G.S. Bigelow, D.A. Scheiman, *Transformation behavior in NiTi-20Hf shape memory alloys Transformation temperatures and hardness*, Scripta Materialia, 146, 251 (2018); https://doi.org/10.1016/j.scriptamat.2017.11.050.
- [30] M. Nematollahi, G.P. Toker, K. Safaei, A. Hinojos, S.E. Saghaian, O. Benafan, Laser Powder Bed Fusion of NiTiHf High-Temperature Shape Memory Alloy: Effect of Process Parameters on the Thermomechanical Behavior, Metals, 10(11), 1522 (2020); <u>https://doi.org/10.3390/met10111522.</u>
- [31] N. Babacan, M. Bilal, C. Hayrettin, J. Liu, O. Benafan, I. Karaman, Effects of cold and warm rolling on the shape memory response of Ni₅₀Ti₃₀Hf₂₀ high-temperature shape memory alloy Acta Materialia, 157, 228 (2018); https://doi.org/10.1016/j.actamat.2018.07.009.

- [32] B. Amin-Ahmadi, T. Gallmeyer, J.G. Pauza, T.W. Duerig, R.D. Noebe, A.P. Stebner, *Effect of a pre-aging treatment on the mechanical behaviors of Ni_{50,3}Ti_{49,7-x}Hf_x (x ≤9 at. %) shape memory alloys, Scripta Materialia, 147, 11 (2018); https://doi.org/10.1016/j.scriptamat.2017.12.024.*
- [33] M. Moshref-Javadi, S.H. Seyedein, M.T. Salehi, M.R. Aboutalebi, Age-induced multi-stage transformation in a Nirich NiTiHf alloy, Acta Materialia, 61(7), 2583 (2013); <u>https://doi.org/10.1016/j.actamat.2013.01.037.</u>
- [34] J.P. Oliveira, N. Schell, N. Zhou, L. Wood, O. Benafan, Laser welding of precipitation strengthened Ni-rich NiTiHf high temperature shape memory alloys: Microstructure and mechanical properties, Materials & Design, 162, 229 (2019); <u>https://doi.org/10.1016/j.matdes.2018.11.053.</u>
- [35] G.S. Bigelow, O. Benafan, A. Garg, R.D. Noebe, Effect of Hf/Zr ratio on shape memory properties of high temperature Ni_{50.3}Ti_{29.7} (Hf, Zr)₂₀ alloys, Scripta Materialia, 194, 113623 (2021); https://doi.org/10.1016/j.scriptamat.2020.11.008.
- [36] G.S. Bigelow, O. Benafan, A. Garg, R. Lundberg, R.D. Noebe, *Effect of Composition and Applied Stress on the Transformation Behavior in Ni_xTi_{80-x} Zr₂₀ Shape Memory Alloys, Shape Memory and Superelasticity,, 5 (4), 444 (2019); https://doi.org/10.1007/s40830-019-00259-w.*
- [37] N.A. Ley, R.W. Wheeler, O. Benafan, M.L. Young, Characterization of Thermomechanically Processed High-Temperature Ni-Lean NiTi-20 at.% Hf Shape Memory Wires, Shape Memory and Superelasticity. 5, 476 (2019); https://doi.org/10.1007/s40830-019-00254-1.
- [38] P.S. Chaugule, O. Benafan, J.B. le Graverend, Phase transformation and viscoplasticity coupling in polycrystalline nickel titanium-hafnium high-temperature shape memory alloys Acta Materialia, 221, 117381 (2021); https://doi.org/10.1016/j.actamat.2021.117381.
- [39] O. Benafan, G.S. Bigelow, D.A. Scheiman, *Transformation behavior in NiTi-20Hf shape memory alloys Transformation temperatures and hardness*, Scripta Materialia, 146, 251 (2018); https://doi.org/10.1016/j.scriptamat.2017.11.050.
- [40] N. Zarkevich, O. Benafan, J. Lawson, Controlling properties by chemistry in doped shape memory alloys, APS March Meeting, abstract id.S41.006 (2021).
- [41] L. Han, K.K. Song, L.M. Zhang, H. Xing, B. Sarac, F. Spieckermann, T. Maity, M. Muhlbacher, L. Wang, I. Kaban, and J. Eckert, *Microstructures, Martensitic Transformation, and Mechanical Behavior of Rapidly Solidified Ti-Ni-Hf and Ti-Ni-Si Shape Memory Alloys*, Journal of Materials Engineering and Performance, 27, 1005 (2018) <u>https://doi.org/10.1007/s11665-018-3209-x.</u>
- [42] S.M. Kornegay, M. Kapoor, B.C. Hornbuckle, D. Tweddle, M.L. Weaver, O. Benafan, G. Bigelow, R. Noebe, G. Thompson, *Influence of H-phase precipitation on the microstructure and functional and mechanical properties in a Ni-rich NiTiZr shape memory alloy*, Materials Science and Engineering: A., 801, 140401 (2021); https://doi.org/10.1016/j.msea.2020.140401.
- [43] J.P. Oliveira, J. Shen, J.D. Escobar, C.A.F. Salvador, N. Schell, N. Zhou, Laser welding of H-phase strengthened Ni-rich NiTi-20Zr high temperature shape memory alloy, Materials & Design, 202, 109533 (2021); https://doi.org/10.1016/j.matdes.2021.109533.
- [44] N.N. Kuranova, A.V. Pushin, V.G. Pushin, N.I.Z. Kourov, Structure and Thermoelastic Martensitic Transformations in Ternary Ni–Ti–Zr Alloys with High-Temperature Shape Memory Effects, Physics of Metals and Metallography, 119, 582 (2018); https://doi.org/10.1134/S0031918X18060091.
- [45] A. N. Titenko, L. D. Demchenko, M. B. Babanli, I. V. Sharai, Ya. A. Titenko, Effect of thermomechanical treatment on deformational behavior of ferromagnetic Fe–Ni–Co–Ti alloy under uniaxial tension, Applied Nanoscience, 9, 937 (2019); <u>https://doi.org/10.1007/s13204-019-00971-0.</u>
- [46] O Benafan, R.D. Noebe, S.A. Padula II, D.W. Brown, S. Vogel, *Thermomechanical cycling of a NiTi shape memory alloy-macroscopic response and microstructural evolution*, International Journal of Plasticity, 56, 99 (2014); <u>https://doi.org/10.1016/j.ijplas.2014.01.006</u>.
- [47] O. Benafan, G.S. Bigelow, A. Garg, *Thermomechanical Behavior of NiTi-8Hf Low-Temperature Shape Memory Alloys*, Shape Memory and Superelasticity, 7, 314 (2021); <u>https://doi.org/10.1007/s40830-021-00325-2.</u>
- [48] O. Karakoc, K.C. Atli, A. Evirgen, J. Pons, R. Santamarta, O. Benafan, R. Noebe, I. Karaman, *Effects of training on the thermomechanical behavior of NiTiHf and NiTiZr high temperature shape memory alloys*, Materials Science and Engineering: A., 794(5), 139857 (2020); <u>https://doi.org/10.1016/j.msea.2020.139857</u>.
- [49] O. Benafan, A. Garg, R.D. Noebe, G.S. Bigelow, S.A. Padula II, D.J. Gaydosh, N. Schell, J.H. Mabe, R. Vaidyanathan, *Mechanical and functional behavior of a Ni-rich Ni_{50.3}Ti_{29.7}Hf₂₀ high temperature shape memory alloy*, Intermetallics, 50, 94 (2014); <u>https://doi.org/10.1016/j.intermet.2014.02.006</u>.
- [50] H.E. Karaca, S.M. Saghaian ,G. Ded , H. Tobe, B. Basaran , H.J. Maier , R.D. Noebe , Y.I. Chumlyakov, Effects of nanoprecipitation on the shape memory and material properties of an Ni-rich NiTiHf high temperature shape memory alloy, Acta Materialia, 61(19), 7422 (2013); <u>https://doi.org/10.1016/j.actamat.2013.08.048.</u>
- [51] O. Benafan, D.J. Gaydosh, *Machined helical springs from NiTiHf shape memory alloy*, Smart Materials and Structures., 29(12), 125001(2020); <u>https://doi.org/10.1088/1361-665X/abbec9.</u>
- [52] K.E. Kirmacioglu, Y. Kaynak, O. Benafan, *Machinability of Ni-rich NiTiHf high temperature shape memory alloy*, Smart Materials and Structures., 28(5), 055008(2019); <u>https://doi.org/10.1088/1361-665X/ab02a2.</u>

Manufacturing of nitinol based alloys by using modern technology: A short review

- [53] O. Benafan, D.J. Gaydosh, Constant-torque thermal cycling and two-way shape memory effect in Ni_{50.3}Ti_{29.7}Hf₂₀ torque tubes, Smart Materials and Structures, 27(7), 075035 (2018); <u>https://doi.org/10.1088/1361-665X/aac665.</u>
- [54] O. Benafan, R.D. Noebe, T.J. Halsmer, S.A. Padula, G.S. Bigelow, G.J. Gaydosh, A. Garg, *Constant-Strain Thermal Cycling of a Ni*_{50.3}*Ti*_{29.7}*Hf*₂₀*High-Temperature Shape Memory Alloy.* Shape Memory and Superelasticity, 2, 218 (2016); https://doi.org/10.1007/s40830-016-0068-x.

Ч.А. Імамалізаде

Виробництво сплавів на основі нітинолу на основі сучасних технологій: короткий огляд

Азербайджанський державний університет найти та промисловості, Баку, Азербайджан, <u>cimamelizade@gmail.com</u>

У статті подано короткий огляд літературних даних щодо синтезу, переробки, структури, механічних властивостей і практичного застосування нітинолу та сплавів на його основі, які є перспективними функціональними матеріалами та знайшли застосування в ряді високих технологій. Для прогнозування температур фазових перетворень застосовано метод машинного навчання.

Ключові слова: сплави з пам'яттю форми, нітінол та сплави на його основі, машинне навчання, мікроструктура, термомеханічна поведінка.